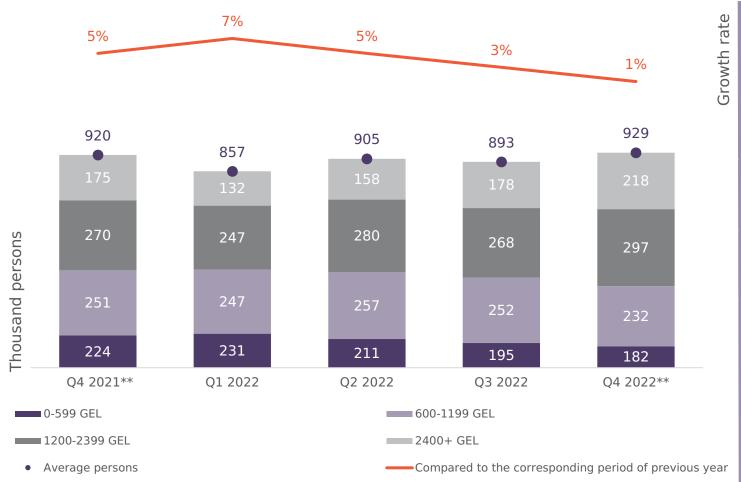


EMPLOYMENT TRACKER





AVERAGE NUMBER OF PERSONS RECEIVING SALARY



Source: Revenue Service*

Po In April 2023, the number of persons receiving a monthly salary increased by 3.7% compared to the corresponding period of 2022 and by 6.3% compared to the corresponding period of 2021.

Po In April 2023, the share of persons receiving a monthly salary up to 599 GEL amounted to 19.0%, which was 3.8 percentage points less than the corresponding period of 2022, and 6.5 percentage points lower than the corresponding period of 2021.

Po In April 2023, the share of persons receiving a monthly salary of 2,400 GEL and more amounted to 21.8%, which was 5.7 percentage points more compared to the corresponding period of 2022, and 5.3 percentage points higher than the corresponding period of 2021.

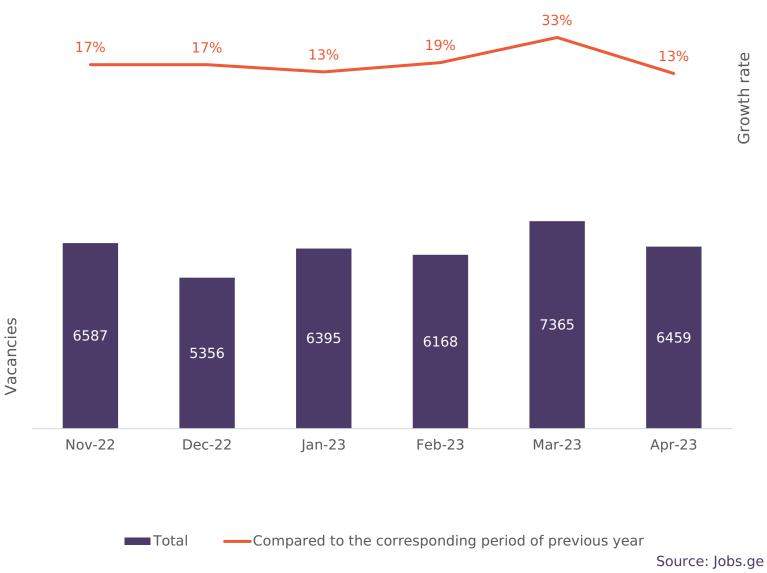
Po In April 2023, the number of persons receiving a monthly salary of 9,600 GEL and more, increased by 20.9% compared to 2022 and 33.9% compared to 2021. The share of persons receiving a monthly salary of 9 600 GEL and more amounted to 1.9% In April 2023.

^{*} The data provided by Revenue Service is not final and might slightly increase. (Last viewed on 20.05.2023). The data represents gross salaries.

^{**} The decrease of the share of 0-599 GEL and 600-1199 GEL categories in the Q4 of 2021 and Q4 of 2022 was largely due to a notable number of people receiving the 13th salary in December.



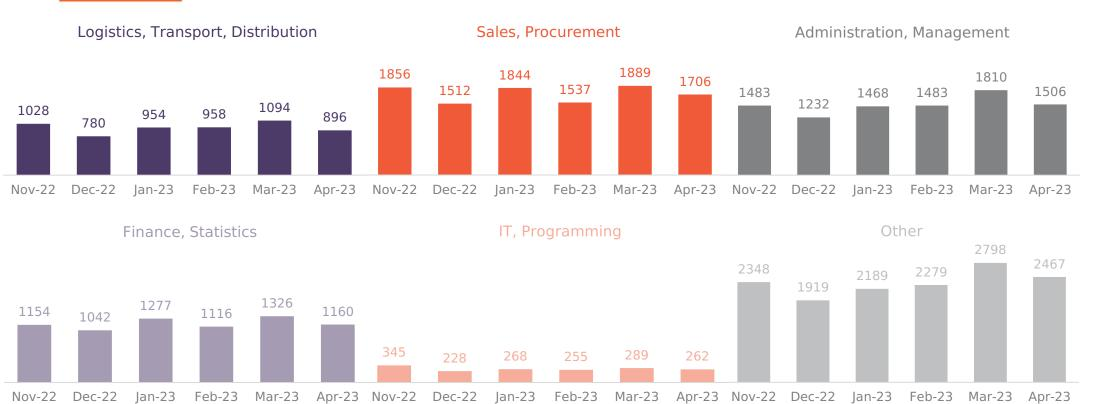
TOTAL VACANCIES PUBLISHED ON Jobs.ge



- From November 2022 to April 2023, the total number of vacancies published on jobs.ge amounted to 38,330, which was 18.7% higher compared to the corresponding period of 2021-2022.
- \mathcal{P}_{\bullet} In April 2023, compared to March 2023, the total number of vacancies published on jobs.ge decreased by 12.3%.



VACANCIES PUBLISHED ON Jobs.ge BY CATEGORIES



From November 2022 to April 2023, a total of 7,075 vacancies were published in the field of finance, statistics, which was 43.8% higher than the corresponding period of 2021-2022 and 169.5% higher compared to the corresponding period of 2020-2021.

From November 2022 to April 2023, a total of 10,344 vacancies were published in sales, procurement, which was 16.0% higher compared to the corresponding period of 2021-2022 and 144.0% higher compared to the corresponding period of 2020-2021.

R From November 2022 to April 2023, a total of 8,982 vacancies were published under administration, management, which was 28.2% higher compared to the corresponding period of 2021-2022, and 133.4% higher compared to the corresponding period of 2020-2021.

Source: Jobs.ge



LABOR MARKET INDICATORS

	2020 Q3	2020 Q4	2021 Q1	2021 Q2	2021 Q3	2021 Q4	2022 Q1	2022 Q2	2022 Q3	2022 Q4	2023 Q1
Number of people in the labor force (thousands)	1528.9	1505.7	1447.2	1559.1	1592	1536.1	1490.7	1551.5	1609.4	1554.7	1551.1
Number of employed people (thousands)	1269.1	1197.9	1129.7	1214.6	1281.2	1244.2	1201.1	1269.9	1358.6	1305.2	1271.9
Number of hired employed people (thousands)	845.3	805.1	782.8	831.7	861.9	841.1	817.7	867.9	913.8	884.1	863.5
Number of self-employed employed people (thousands)	423.1	391.9	345.7	381.8	418.6	402.4	382.3	401.2	444.3	420.4	407.7
Number of unemployed people (thousands)	259.8	307.8	317.5	344.6	310.8	291.9	289.6	281.6	250.7	249.5	279.2
Labor force participation rate (%)	50.3	50.0	48.3	51.4	52.8	51.2	49.9	51.5	53.5	52.7	52.0
Employment rate (%)	41.8	39.8	37.7	40.1	42.5	41.5	40.2	42.2	45.2	44.2	42.6
Unemployment rate (%)	17.0	20.4	21.9	22.1	19.5	19.0	19.4	18.1	15.6	16.1	18.0
Average nominal monthly salary (GEL)	1239.5	1314.7	1256.2	1328.0	1368.5	1463.8	1446.5	1541.3	1595.0	1773.7	-

Source: National Statistics Office of Georgia





The PUBLICATIONS presented on the website are prepared by PMC Research Center only for informational and/or marketing purposes. Nothing in the PUBLICATIONS constitute, or is meant to constitute, advice of any kind, and the reader is responsible for their interpretation of all content and acknowledges that any reliance thereupon shall be entirely at their risk. PMC Research Center cannot be held liable for any claims arising as a result of the reader's use of the materials.

The PUBLICATION is presented "as is" without any representations or warranties, expressed or implied.

Without prejudice to the general message of the first paragraph above, PMC Research Center does not guarantee that:

- the PUBLICATION will be constantly available; or
- the information contained in the PUBLICATION is complete, true, accurate, or non-misleading.

PMC Research Center reserves the right to modify the contents of PUBLICATIONS from time to time as it deems appropriate.

PMC Research Center absolves itself of any liability of violations of other parties' rights, or any damage incurred as a consequence of using and applying any of the contents of PMC Research Center's PUBLICATIONS. PMC Research Centesr will not be liable to the reader (whether under contract law, tort law, or otherwise) in relation to the contents of, use of, or other form of connection with, the PUBLICATION.

The reader accepts that, as a limited liability entity, PMC Research Center has an interest in limiting the personal liability of its officers and employees. The reader agrees that they will not bring any claim personally against PMC Research Center's officers or employees with respect to any losses suffered by the reader in connection with the PUBLICATION.

The reader agrees that the limitations of guarantees and liabilities set out in the PUBLICATION disclaimer protect PMC Research Center's researchers, officers, employees, agents, subsidiaries, successors, assignees, and subcontractors as well as PMC Research Center itself.

If any provision of this disclaimer is, or is found to be, unenforceable under applicable law, that will not affect the enforceability of the other provisions of the PUBLICATION disclaimer.

Giorgi Khishtovani Research Director

g.khishtovani@pmcginternational.com

Sopho Basilidze

Researcher

s.basilidze@pmcginternational.com

Shota Matcharashvili
Junior Researcher
sh.matcharashvili@pmcginternational.com

Address: 61 Aghmashenebeli Avenue, 3rd floor,

Tbilisi 0102, Georgia.

Tel: (+995 32) 2921171, 2921181

Email: research@pmcginternational.com

Website: pmcresearch.org